

8th European Congress of EFC

Rome, 25-28 September 2019

Angelicum Pontificia Università San Tommaso D'Aquino

INDICE

WELCOME MESSAGE	4
PATRONAGES	5
COMMITTEES	6
PRE CONGRESS PROGRAMME	7
CONGRESS SCIENTIFIC PROGRAMME1	l1
PROFERRED PAPERS1	.5
POSTER SESSIONS 1	.7
MEETINGS & GENERAL ASSEMBLY2	5
SPONSORED SYMPOSIA2	7
GENERAL INFORMATION	9
ORGANIZING SECRETARIAT3	2
CONGRESS MAP 3	3
SPONSOR & EXHIBITOR3	6



WELCOME MESSAGE

Dear Colleague,

On behalf of the board of EFC and members of the Organizing Committee we invite you to join us in the 8th European Congress of Colposcopy to be held in Rome on 25-28 September 2019.

The European Federation of Colposcopy was formed 20 years ago with the aim of improving the standards of colposcopy throughout Europe. It is a federation of 34 national colposcopy societies and is uniquely placed to both influence and represent European colposcopists.

Over this time, in addition to holding large triennial scientific meetings and many European courses, the EFC has developed influential training guidelines and clinical performance quality standards. These have been achieved through effective collaboration and regular focused satellite meetings that have generated a number of published reports and scientific papers. This has included a published recent analysis on the prognostic significant of excision biopsy margins in women being treated for cervical pre-cancer. We want to be able to harness the potential wealth of information and clinical data that our members has access to in order to tackle important clinical questions and improve the care of woman in cervical screening programs.

As in previous years, the focus of the scientific programme will be on state of the art presentations in our field as well as new insights into impact of HPV immunization on colposcopy, management of cervical cancer, colposcopic technologies and management of colposcopic problem. Also on 25th and 26th will take place the 34th Congress of the Italian Society of Colposcopy, and will be preceded by a Training the Trainers Course and Basic Colposcopy course.

The potential gains of primary HPV screening and vaccination will be compromised by poor colposcopy. We therefore all have a shared interest in reducing the burden of avoidable disease through not only vaccination but safe and effective screening.

We very much hope you enjoy the meeting and the delights of Rome.

Congress Co-Chairs: Mr. Charles Redman, Prof. Maggiorino Barbero



PATRONAGES











PATRONAGES 5

COMMITTEES

Congress Scientific Committee

Congress Co-Chair: Maggiorino Barbero - Asti, Italy

Congress Co-Chair: Charles Redman - Stoke-on-Trent, UK

Christine Bergeron - Paris, France

Simon Leeson - North Wales, UK

Pekka Nieminen - Helsinki, Finland

Evangelos Paraskevaidis - Ioannina, Greece

Ulrich Petry - Wolfsburg, Germany

Local Organising Committee

Maggiorino Barbero - Asti, Italy

Fausto Boselli – Modena, Italy

Paolo Cattani - Verona, Italy

Carmine Carriero – Bari, Italy

Andrea Ciavattini - Ancona, Italy

Rosa De Vincenzo – Rome, Italy

Maria Grazia Fallani – Florence, Italy

Antonio Frega - Rome, Italy

Cesare Gentili - Massa Carrara, Italy

Carlo Antonio Liverani - Milan, Italy

Antonio Perino - Palermo, Italy

Francesco Sopracordevole - Aviano, Italy





Wednesday 25 September 2019

Room 3 - EFC Interactive Basic Colposcopy Course

10:00 am - 12:00 am	Colposcopic principles
10:00 am - 10:30 am	Basic concepts of Colposcopy
	Charles Redman
10:30 am - 11:00 am	Normal cervical cytological and histological morphology (incl. metaplasia/SCJ)
	Christine Bergeron
11:00 am - 11:30 am	Normal colposcopical findings – including effects of age and pregnancy
	Simon Leeson
11:30 am - 12:00 am	The colposcopic features of abnormality
	Mihaela Grigore
12:00 am - 12:45 am	BREAK
12:45 am - 02:45 pm	Colposcopic diagnosis
12:45 am - 01:15 pm	Colposcopy diagnostics of low and high grade lesions, using Swede Score
12.45 am - 01.15 pm	Pekka Nieminen
01:15 pm - 01:45 pm	Colposcopy diagnostics of glandular lesions
	Simon Leeson
01:45 pm - 02:15 pm	Colposcopy diagnostics of multifocal disease
	Carmine Carriero
02:15 pm - 02:45 pm	Interactive cases CR/PN/ SL
02:45 pm - 03:15 pm	BREAK
03:15 pm - 05:15 pm	Colposcopic management - Guidelines in the management of CIN
03:15 pm - 03:35 pm	Different types of biopsy (punch biopsy, simple excisional, extended)
	Carmine Carriero
03:35 pm - 03:55 pm	The influence of colposcopic findings on management
	Charles Redman
03:55 pm - 04:15 pm	Management of LSIL
	Simon Leeson
04:15 pm - 04:35 pm	Management of HSIL
	Pekka Nieminen
04:35 pm - 04:55 pm	Special cases (pregnancy, menopause, immunosuppression)
	Mihaela Grigore
04:55 pm - 05:15 pm	Interactive cases MG/ CC/CR
05:15 pm - 06:00 pm	reedback and test



Room 2 - EFC Training the Trainers Course

01:30 pm - 03:30 pm TTC

01:30 pm - 01:40 pm Optimizing training: what should be the ideal training nowadays?

Xavier Carcopino

01:40 pm - 02:00 pm EFC quality standards, the SWEDE score and requirements for certification of

colposcopy courses.

Xavier Carcopino

02:00 pm - 02:30 pm Who can be a trainer and what the role is?

Ameli Tropé

02:30 pm - 03:00 pm Providing feedback and make n action plan

Maggie Cruickshank

03:00 pm - 03:30 pm How to help the trainee in difficulty

Maggie Cruickshank

03:30 pm - 04:00 pm BREAK

04:00 pm - 06:00 pm TTC

04:00 pm - 04:15 pm Common difficulties the trainees in colposcopy will be facing and how to deal with

these: setting the colposcope, localize the SCJ, inform the patient about

management, diagnosis, and follow up

Ameli Tropé

04:15 pm - 04:30 pm Use of new image capturing and sharing systems in colposcopy training

Ameli Tropé

04:30 pm - 04:45 pm Use of training models for the treatment of CIN

Xavier Carcopino

04:45 pm - 05:00 pm How to set up a game role session

Maggie Cruickshank

05:00 pm - 06:00 pm Role game session (Room 2) / Hands on session (Room 14)

Xavier Carcopino, Maggie Cruickshank, Ameli Tropé



CONGRESS SCIENTIFIC PROGRAMME

Thursday 26 September 2019

Aula Magna

02:00 pm - 03:15 pm Session 1: Challenges facing Colposcopy

Chairs: Pekka Nieminen, Fausto Boselli

02:00 pm - 02:15 pm Opening Speech

Charles Redman

02:15 pm - 02:45 pm The impact of HPV vaccination on colposcopy

Maggie Cruickshank

02:45 pm - 03:15 pm The value of colposcopy in cervical cancer screening

Guglielmo Ronco

03:15 pm - 03:45 pm BREAK

03:45 pm - 04:45 pm Session 2

Chairs: Carmine Carriero, Simon Leeson

03:45 pm - 04:15 pm The Impact of HPV screening on colposcopy

Karl Ulrich Petry

04:15 pm - 04:45 pm Update on the classification and management of cervical cancer

Denis Querleu

04:45 pm - 05:45 pm OPENING CEREMONY

Maggiorino Barbero, Giovanni Scambia, Chiara Benedetto,

Charles Redman, Emmanuel Diokamanolis



Friday 27 September 2019

riuay 2/	September 2019
Aula Magna	
8:30 am - 9:30 am	Session 3: The Transformation Zone and Squamocolumnar Junctions
	Chairs: Andrea Ciavattini, Christine Bergeron
8:30 am - 8:50 am	Prenatal development
	Helga Fritsch
8:50 am - 9:10 am	Glandular and squamous story of cervical pathogenesis John Doorbar
9:10 am - 9:30 am	Colposcopic definitions
	Olaf Reich
9:30 am - 10:15 am	DEBATE: In modern colposcopy, adjunctive technologies are essential
	Chairs: Christine Bergeron, Paolo Cristoforoni
	John Tidy, Jacqueline Louwers, Charles Redman, Pekka Nieminen
10:15 am - 10:45 am	BREAK
10:45 am - 11:45 am	Session 4: Treatment strategies PART I
	Chairs: Charles Redman, Antonino Perino
10:45 am - 11:15 am	Vulvar examination during colposcopy
	Mario Preti
11:15 am - 11:45 am	Improving the quality of Training
	Xavier Carcopino
11:45 am - 12:30 am	Session 4: Treatment strategies PART II
	Chairs: Charles Redman, Francesco Sopracordevole
11:45 am - 12:30 am	DEBATE: See-and-treat is an acceptable policy
	Carlo Antonio Liverani, Simon Leeson, Christine Bergeron, Ameli Tropé
12:30 am - 01:45 pm	BREAK
01:45 pm - 03:15 pm	Session 5: Damage limitation PART I
04145 ppg 02145 ppg	Chairs: <i>Maggiorino Barbero, Jana Zodzika</i> Damage Limitation in treating CIN
01:45 pm - 02:15 pm	Maria Kyrgiou
02:15 pm - 02:45 pm	Conservative management of CIN
02:13 b 02:43 b	Ilkka Kalliala
02:45 pm - 03:15 pm	Proferred papers
.01	
03:15 pm - 03:45 pm	BREAK
Aula Massas	
Aula Magna	Coories & Democra limitation DART !!
03:45 pm - 04:45 pm	Session 5: Damage limitation PART II

O3:45 pm - O4:45 pm

Session 5: Damage limitation PART II

Chairs: Xavier Carcopino, Antonio Frega

O3:45 pm - O4:15 pm

Triage in HPV positive patients

Marc Arbyn

O4:15 pm - O4:45 pm

The management of VAIN

Francesco Sopracordevole



Saturday 28 September 2019

Aula Magna

9:00 am - 10:30 am Session 6: Practical points Video Session

Olaf Reich, Cesare Gentili

9:00 am - 9:30 am Proferred papers

9:30 am - 10:00 am Microbioma and pre-cancer

Giovanni Miniello

10:00 am - 10:30 am How I perform excisional treatment

Pekka Nieminen, Maggiorino Barbero, Bjorn Strander

10:30 am - 11:00 am BREAK

11:00 am - 12:45 am Session 7: Hot topics/difficult situation

Pekka Nieminen, Carlo Antonio Liverani

11:00 am - 11:15 am Congenital transformation zone (CTZ)

Bjorn Strander

11:15 am - 11:30 am Pregnancy

Andrea Ciavattini

11:30 am - 12:00 am Proferred papers

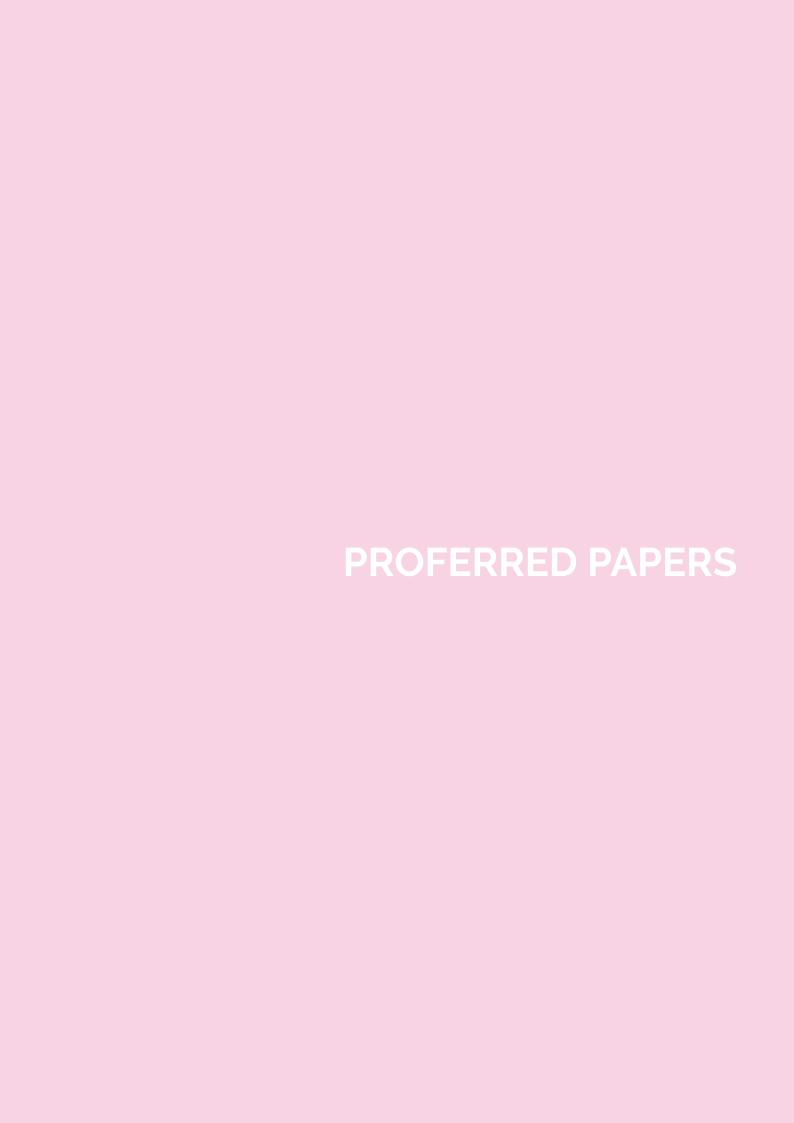
12:00 am - 12:15 am Vaccination after treatment for CIN

Jana Zodzika

12:15 am - 12:45 am Closing comments

Pekka Nieminen





Friday 27 September 2019

2:45 pm - 2:55 pm Identification of european wide clinical priorities for guideline development in the man-

agement of pre-invasive cervical disease

Anna Collins - Esther Moss - Pekka Nieminen - Simon Leeson - Charles Redman

2:55 pm - 3:05 pm The use of human papillomavirus DNA methylation in cervical intraepithelial neoplasia:

a systematic review and meta-analysis

<u>Sarah Lever</u> - Ilkka Kalliala - Areti Veroniki - Marc Arbyn - Anita Mitra - Kostas Lathouras -Lisa Mirabello - Marc Chadea-hyam - Evangelos Paraskevaidis - James Flanagan - Maria

Kyrgiou

3:05 pm - 3:15 pm Colposcopy failure in HPV screening

<u>Marcel Kocik</u> - Isak Üye - Karl Ulrich Petry

Saturday 28 September 2019

9:00 am - 9:10 am Age-specific HPV type distribution in high-grade cervical disease in screened and un-

vaccinated women

<u>Karoliina Aro</u> - Pekka Nieminen - Karolina Louvanto - Maija Jakobsson - Seppo Virtanen -

Matti Lehtinen - Joakim Dillner - Ilkka Kalliala

9:10 am - 9:20 am Clinical significance of colposcopic pattern in long term follow-up of histopathological

LSIL: a multicentric retrospective study

<u>Matteo Serri</u> - Giovanni Delli Carpini - Paola Garutti - Maria Grazia Fallani - Barbara Gardella

- Paolo Scirpa - Maria Teresa Schettino - Anna Del Fabro - Annalisa Pieralli -

Francesca Ravennati - Sara Montori - Rossana Agrusti - Maria Papiccio - Maria Rita Primieri

- Anna Chiara Boschi - Federica Cigolot - Francesco Sopracordevole - Andrea Ciavattini

9:20 am - 9:30 am

The systematic introduction of quality assurance (QA) data collection and monitoring of

clinical colposcopy performance at a national level: the english experience

Philippa Pearmain - Simon Wrathall - Sarah Askew - Charles Redman - John Tidy

11:30 am - 11:40 am Practice variation and overtreatment in women with abnormal cervical cytology; two-

step method versus see-and-treat approach

<u>Diede Loopik</u>

11:40 am - 11:50 am Behavioural factors associated with genotype specific HPV prevalence among women

referred to colposcopy

Laura Bergqvist - Ilkka Kalliala - Mari Kiviharju - Maija Jakobsson - Karolina Louvanto -

Pekka Nieminen

11:50 am - 12:00 am Age-related changes in nine-valent HPV vaccine coverage according to genotypes de-

tected in high-grade cervical lesions

<u>Luca Giannella</u> - Giovanni Delli Carpini - Jacopo Di Giuseppe - Cristina Fodero -

Giovanni D'ippolito - Andrea Ciavattini





Two ePoster totems are available to give delegates the opportunity to display the accepted posters.

Impact of HPV vaccination on colposcopy

- Po1 Cytological and HPV test results in sexually active women undergoing gardasil-9 catch-up HPV vaccination.
 - <u>De Vincenzo Rosa</u>, Caporale Nicola, Bertoldo Valentina, Ricci Caterina, Scambia Giovanni, Capelli Giovanni
- Po2 Incidence of HPV infection among naïve patients who have been vaccinated during adolescence.

 De Vito Giovanni Battista, Antonucci Silvia, Dominoni Mattia, Quatrale Carmela, Carletti Giulia Vittoria,
 Bergante Carola, Gardella Barbara
- Po3 Impact of HPV immunication on referrals to colposcopy under 25 years of age at guys and st thomas nhs foundation trust.

<u>Majeed Gulnaz</u>, Lee Nikki

Impact of HPV primary screening on colposcopy

- Po4 Diagnostic accuracy of colposcopy in menopause: preliminary results of retrospective analysis.

 <u>Dominoni Mattia</u>, Carletti Giulia Vittoira, Musacchi Valentina, Arrigo Anna, Gardella Barbara,

 Nappi Rossella Elena
- Po5 Detection of vin, vain and ain in an HPV based screening program (wolphscreen) and patients` views on colposcopic evaluation of the vulva.
- Po6 Human papillomavirus and menopause: prevalence and genotype distribution.

 <u>Gardella Barbara</u>, Dominoni Mattia, Carletti Giulia Vittoria, Boschi Anna Chiara, Nappi Rossella Elena

Ganzer Antonia, Denecke Agnieszka, Üye Isak, Petry Karl Ulrich

- P07 HPV DNA detection in self-sampled cervicovaginal swabs and cervical swabs obtained by physician.

 Jaworek Hana, Koudelakova Vladimira, Uvirova Magdalena, Hajduch Marian
- Po8 Colposcopic and histological outcome of ASCUS and ASC-H in women screened for cervical cancer.

 Ortashi Osman
- Pog Increased detection of CIN2+ using electrical impedance spectroscopy (ZedScan) as an adjunct to colposcopy in a hrHPV screening setting.

 Tidy John, Palmer Julia, Brown Brian
- P10 HPV-DNA primary screening in Israel decreased indicated colposcopy refferrals and icrease cinii+ diagnosis at first screening round.
 - <u>Schejter Eduardo</u>, Shainadman Einav, Feinberg Tal, Segal Jacov, Sandbank Judith, Vilkin Alina, Gladych Valeri, Vaknin Zvi
- P11 Coriolus versicolor-based vaginal gel in the clearance and/or cytology normalization in high-risk HPV positive patients.
 - Riera Margarita, Rupérez B, Lázaro I, Felgueroso Anna, Fontanet E, Tena Y
- P12 Effect of a coriolus versicolor-based vaginal gel in HPV infected women: normalizing HPV-dependent cervical lesions (ascus/lsil) and high-risk HPV clearance.
 - <u>Serrano Luis</u>, López Andrés Carlos, González Silvia, Palacios Santiago, Dexeus Damian, Centeno Cristina, Coronado Pluvio, de la Fuente Jesús, López Fernández José Antonio, Vanrell Cristina, Cortés Javier

Selection / triage strategies for referral to colposcopy and treatment

- P13 What is the optimal colposcopy rate?

 Andrews Jeff
- P14 Management and follow up of atypical glandular cell (AGC) at papanicolau screening: our experience.

 Barbera Valeria, Barbasetti di Prun Allegra, Solima Eugenio, Becherini Chiara, Colombi Roberto,
 Natale Andrea, Vignali Michele, Busacca Mauro

18 POSTER SESSIONS

- P15 Role of HPV genotyping in progression to HSIL and LSIL persistence during follow-up in HR-HPV positive women: a prospective cohort study.
 - <u>Delli Carpini Giovanni</u>, Verdecchia Valeria, Papiccio Maria, Fichera Mariasole, Sopracordevole Francesco, Ciavattini Andrea
- P16 Cervical intraepithelial neoplasia (CIN 3)/carcinoma in situ in young patient with a negative Pap test: a case report.
 - <u>Giovine Giuseppina</u>, Pagano Tiziana, De Rosa Pasquale, Vallone Roberta, Buonfantino Cira, Castaldo Emanuele, Gallo Alessandra, De Placido Giuseppe
- P17 Comparison of the triage methylation markers in HPV-positive cervical and cervicovaginal smears.

 <u>Koudelakova Vladimira</u>, Jaworek Hana, Uvirova Magdalena, Hajduch Marian
- P18 Beneficial effects of coriolus versicolor vaginal gel on clearance of human papilloma virus infection.

 Merola Marina, Buratti Elisabetta, Barbasetti Allegra, Becherini Chiara, Pietropaolo Giuliana
- P19 Evaluation of folate receptor-mediated detection as an alternative diagnostic tool for cervical intraepithelial neoplasia 2+.

 Moos David, Yuping D.
- P20 Default from colposcopy referral & follow-up: understanding the situation in Europe.

 Tabuica Uliana, Redman Charles, Cruickshank Margaret, Davies Philip

Colposcopic Adjunctive technologies

- P21 Does dynamic spectral imaging colposcopy improve the diagnostic accuracy of cervical dysplasia?

 Booth Berit, Petersen Lone Kjeld, Dahl Katja, Mertz Henrik, Blaakaer Jan, Bor Pinar
- P22 Implementing a protocol for conservative management of CIN2 patients with the dysis spectroscopic colposcope used for longitudinal colposcopic tracking.

 Brady Jullien, Papagiannakis Manolis
- P23 CIN2+ by standard, random and dynamic spectral imaging biopsies during routine colposcopy for low-grade referrals: an NHS colposcopy clinic based study.
 - Papagiannakis Emmanouil, Founta Christina, Milliken David
- P24 Moderate dyskaryosis cytology referrals: a feasibility study on the role of dysis colposcopy in facilitating decision-making.
 - Papagiannakis Emmanouil, Founta Christina, Milliken David
- P25 Evaluation of a single user experience with Zedscan in an HPV triaged colposcopy context.

 Redman Charles, Harding Lorraine, Dunn Phyllis, Hadden Paula, Sutton Amanda
- P26 Training colposcopists using an on line teaching course in association with mobile colposcopy with quality control. The shanghai method.

 Singer Albert, Long Sui
- P27 Routine use of zedscan increases detection of high grade CIN in women who are referred to colposcopy with persistent HRHPV positive negative cytology screening results.
 - Tidy John, Brown Brian, Healey Jamie, Palmer Julia
- P28 Human uterine CERVIX-ON-A-CHIP: establishing the first in vitro model to study the development of cervical carcinoma and human papiloma virus mechanism of action.
 - <u>Combalia Josep</u>, Khorsandi Danial, Haghniaz R, Seydoux G, Gaslain Yann, Emsellem Carine, Palacios Santiago, Khademhosseini A



POSTER SESSIONS 19

Treatment and follow up of CIN

P29 Outcomes after treatment of CIN in women living with HIV. An italian multicentric study.

Agssi Alberto, Maestri Marta, Fasolo Maria Michela, Sopracordevole Francesco, Del Fabro Anna, Ciavattini Andrea, Delli Carpini Giovanni, Gardella Barbara, Sansone Matilde, Fallani Maria Grazia, Pieralli Annalisa, Mazzali Cristina

P30 Reproductive and oncological outcomes after treatment for CIN.

<u>Athanasiou Antonios</u>, Veroniki Areti-Angeliki, Efthimiou Orestis, Kalliala Ilkka, Naci Huseyin, Lever Sarah, Paraskevaidi Maria, Martin-Hirsch Pierre, Bennett Phillip, Paraskevaidis Evangelos, Salanti Georgia, Kyrgiou Maria

P31 Adenocarcinoma cervicale in SITU: esperienza del Servizio di Patologia del Tratto Genitale Inferiore della Clinica Ostetrica e Ginecologica dell'Azienda Ospedaliera di Perugia.

Belli Chiara, Gavagni Valeria, Alfonsi Luisa

P32 Treatment for cervical pre-neoplastic lesions: long-term analysis and obstetric outcomes.

<u>Bocci Carlo</u>, Conta Francesco, Rabino Vicki, Barbero Maggiorino, Cannì Marco, Bertini Umberto, Gallia Laura

P33 The benefits of LLETZ - our experience.

<u>Butorac Dražan</u>, Cukelj Marijo, Župic Tomislav, Vukovic Ante, Tuckar Neven, Radovic Radovcic Sandra, Krunoslav Kuna

P34 Outcomes of referrals with? Glandular neoplasia.

<u>Chiu Selina</u>, Lyons Deirdre

P35 Effects on vaginal microbiota restoration and cervical epithelialization in positive HPV patients undergoing vaginal treatment with carboxy-methyl-beta-glucan.

<u>De Rosa Nicoletta</u>, Della Corte Luigi, Bifulco Giuseppe, Lavitola Giada

P36 Test of cure after treatment for cervical intraepithelial neoplasia.

<u>Heinonen Annu</u>, Jakobsson Maija, Kiviharju Mari, Virtanen Seppo, Aro Karoliina, Nieminen Pekka, Kalliala Ilkka

P37 Value of large loop excision of the transformation zone (LLETZ) without histological proof of highgrade cervical intraepithelial lesion: results of a two-year continuous retrospective study.

<u>Julien Chevreau</u>, Mathilde Pécourt, Jean Gondry, Arthur Foulon, Ségolène Delmas-Lanta, Fabrice Sergent

P38 Large loop excision of the transformation zone: comparison between excision after punch biopsies and select-and-treat strategy.

Kiviharju Mari, Kalliala Ilkka, Heinonen Annu, Aro Karoliina, Jakobsson Maija, Nieminen Pekka

P39 Morphological analysis of the cone specimen with the MICRO-CT.

<u>Koutna Kristyna</u>, Turyna Radovan, Seidlova Katerina, Hozman Jiri, Marvanova Klikarova Jitka, Feyereisl Jaroslav

Very low incidence of HPV infection in patients with CIN2+ in population with very high incidence of carcinoma cervicis! Why?

Krsic Vesna, Jocic Pivac Biljana, Tosic Bratislava, Dzinic Milica, Srbinovic Ljubomir, Jovanovic Dragomir

P41 Incidence of cervical cancer and other malignancies after treatment of cervical intraepithelial neoplasia: a systematic review and meta-analysis.

Kyrgiou Maria, Kalliala Ilkka, Athanasiou Antonios, Veroniki Areti-Angeliki, Salanti Georgia,

Efthimiou Orestis, Raftis Nikos, Lever Sarah, Aro Karoliina, Nieminen Pekka, Paraskevaidis Evangelos

P42 Rate of overtreatment of LSIL in Ukraine.

Muryzina Iryna, Lazurenko Victoria, Pasieshvili Nana, Gradil Oksana

P43 Local immunomodulatory treatment of cervical low grade squamous intraepithelial lesions.

<u>Palomba Marco</u>, Melis Gian Benedetto, Laurita Longo Valentina

POSTER SESSIONS EF



P44 Impact of cervical regeneration after excision for histopathological HSIL on reproductive and obstetric outcomes: a prospective multicentric study.

<u>Papiccio Maria</u>, Delli Carpini Giovanni, Segnalini Noemi, Pizzagalli Davide, De Vincenzo Rosa, Sopracordevole Francesco, Ciavattini Andrea

P45 Accuracy of margin status to predict treatment failure.

Arbyn Marc, Parry-Smith William, Todd Richard, Redman Charles

P46 Time to reconsider depth of TZ1 excision?

Parry-Smith William, Arbyn Marc, Todd Richard, Redman Charles

P47 Outcome of conizations: a retrospective review.

Pedro Amélia, Fraga Teresa

P48 Prevention of cervical cancer in low/middle income countries: the role of colposcopy.

<u>Rabino Vicki</u>, Barbero Maggiorino, Sopracordevole Francesco, Cattani Paolo, Boselli Fausto, Viberti L., Ferrario E.

P49 Case report on treatment of cervical and vaginal neoplasia with imiquimod 5% cream.

Šavrova Aleksandra

P50 "Real life" management of LSIL/CIN1 among italian gynecologist (GYN).

<u>Sopracordevole Francesco</u>, Barbero Maggiorino, Del Fabro Anna, Morini Stefano, Cigolot Federica, Ciavattini Andrea

P51 The clinical course of untreated cervical intraepithelial neoplasia (CIN) 2 in women aged between 30 and 39.

Uve Isak, Petry Karl Ulrich

P52 Early detection and monitoring of abnormal findings of pap tests in polyclinic sunce_agram Sarajevo BIH.

Zujovic-Ajanovic Aida, Juric Nina, Lecic Radoslavka, Spahovic Asim, Delic Taib, Kresic Tanja

Colposcopic management in pregnancy

P53 Cervical squamous intraepithelial neoplasia in pregnancy and postpartum- screening, clinical management and follow-up outcome of preinvasive diseasase.

<u>Gajzlerska-Majewska Wanda</u>, Suchonska Barbara, Warzecha Damian, Pietrzak Bronislawa, Wilegos Miroslaw

P54 CIN 2-3 in pregnancy-the risk of cervical cancer and the safety of LLETZ in the first 15 weeks.

Siegler Efraim, Mackuli Lena, Lavie Ofer, Amit Amnon, Vaknin Zvi

Colposcopy management of Immunocompromised women

P55 Cervical cytological abnormalities colposcopically confirmed in patients after solid organs and bone marrow transplantation.

<u>Suchonska Barbara</u>, Warzecha Damian, Pietrzak Bronislawa, Gajzlerska-Majewska Wanda, Wilegos Miroslaw

P56 Cervical intraepithelial neoplasia (CIN) in patients with hashimoto's thyroiditis and hypothyroidism - verification of the cytology results.

<u>Suchonska Barbara</u>, Warzecha Damian, Gajzlerska-Majewska Wanda, Kurlenko Karolina, Choroszun Tatiana, Michalska Paulina, Pietrzak Bronislawa, Wielgos Miroslaw



POSTER SESSIONS 21

Management of Management of early stage cervical cancer

- P57 Smile: is fertility-sparing surgery a safe option?

 <u>Iacobone Anna Daniela</u>, Orlandini Anna, Vidal Urbinati Ailyn Mariela, Calvino Isabel Giacoma, Spolti Noemi,
 Franchi Dorella. Preti Eleonora Petra
- P58 Management of screen detected cervical cancers at GSTT.

 Majeed Gulnaz
- P59 Fertility sparing treatment in patients with early stage cervical cancer: role of follow up for local recurrences.
 - <u>Preti Eleonora Petra</u>, Orlandini Anna, Vidal Urbinati Ailyn Mariela, Calvino Isabel Giacoma, Spolti Noemi, Franchi Dorella, Iacobone Anna Daniela
- P60 Clearence of high-risk HPV after LLETZ has a high predictive value of absence of residual disease in women with early stage cervical cancer.

 Siegler Vogy, Siegler Efraim, Goldberg Vogl, Saby Edmond, Shaked-Mishan Pninit, Mazareh Salam
 - <u>Siegler Yoav</u>, Siegler Efraim, Goldberg Yael, Sabu Edmond, Shaked-Mishan Pninit, Mazareb Salam, Lavie Ofer, Segev Yakir
- The Value of Repeat Loop Excision in the Management of FIGO Stage 1a1 cervical cancer.

 Wilkinson Marc, Todd Richard, Redman Charles

Psychological impact, support and information needs of women in the cervical screening programme.

- Women's experience along the HPV post-diagnosis journey as evidenced by a quantitative research.

 <u>Ciavattini Andrea</u>, Barbero Maggiorino, Sopracordevole Francesco
- P63 HPV selfytm test, an innovative HPV genotyping assay without DNA extraction based on self-collected vaginal swab: preliminary data of effectiveness in women with CIN2+.

 Clemente Nicolò, Avian Alice, Mauro Elisabetta, Montrone Michele, Del Fabro Anna, Morini Stefano,
 Perin Tiziana, Puzzi Luca, Isidoro Erica, DI Napoli Michela, Zanconati Fabrizio, Banks Lawrence, Canzonieri Vincenzo, Marini Bruna, Ippodrino Rudy, Sopracordevole Francesco
- P64 Safety first: older women's experiences with colposcopy and preferences for follow-up after abnormal cervical cytology.

 <u>Kirkegaard Pia</u>, Gustafson Line Winther, Petersen Lone Kjeld, Andersen Berit

Quality Assurance and Audit

- P65 QA indicators for colposcopy in cervical screening: applicability and utility.

 <u>Carriero Carmine</u>, Dellino Miriam, Capursi Teresa, Mancini Tiziana, Popolizio Antonella
- P66 An audit of invasive cervical cancer in tatarstan (Russian Federation).

 Katsyuba Mikhail, Terenteva Vera, Khasanov Rustem, Akhmetzianova Aisylu, Nigmatullina Nigina
- P67 Development of a clinicopathological conference (CPC) index at a large tertiary centre.

 <u>Lovett Amy.</u> Parry-Smith William, Wilkinson Marc, Dunn Phyllis, Harding Lorraine, Redman Charles
- P68 A retrospective observational study of benchmarking data used in the quality assurance of colposcopy in Scotland.

 McGee Alice
- P69 The application of systematic quality assurance (QA) and clinical governance (CG) on identifying and then learning from mistakes: an example.

 Redman Charles, Harding Lorraine, Douce Gillian, Cooper Nichola



22

Vaginal microbiome and innate immunity

P70 Abnormal Pap smear and co-infections with trichomonas vaginalis and gardnerella vaginalis in a population of HIV-positive and HIV-negative women: a retrospective study.

<u>Esposito Rosanna</u>, Giudicepietro Antonia, Saccone Gabriele, Angelino Antonio, Zullo Fulvio, Sansone Matilde

P71 Clinical efficacy of local therapy with propionibacterium acnes for vulvar-perineal condylomatosis: a prospective multicentric study.

<u>Verdecchia Valeria</u>, Delli Carpini Giovanni, Serri Matteo, Capodanno Massimo, Barberi Carones Maurizio, Palomba Marco, Sansone Matilde, Frega Antonio, Liverani Carlo Antonio, Fallani Maria Grazia, Pieralli Annalisa, Sopracordevole Francesco, Agarossi Alberto, Cattani Paolo, Barbero Maggiorino, Ciavattini Andrea

P72 Impact of the tissue associated macrophages to the progression of HPV-induced cervical intraepithelial neoplasia to cervical cancer.

Volodko Nataliya, Petronchak Orest, Belyak Andriana

Treatment and follow up of vaginal, vulval and perianal precancer

P73 Vulvar endometrial stromal sarcomas: a case report an literature review.

Amadori Andrea, Maniglio Paolo, Costantini Matteo, Saragoni Luca, Fausti Valentina

Vulvar dermatoses lesion score as a therapeutic efficacy tool.
 Boschi Anna Chiara. Dominoni Mattia, Carletti Giulia Vittoria, Musacchi Valentina, Sosso Cecilia,

P75 Causes of death of women with lichen sclerosus in Finland.

Halonen Pia, Jakobsson Maija, Heikinheimo Oskari, Gissler Mika, Pukkala Eero

P76 Persistence and recurrence in women treated for high-grade vain: a comparison between excisions and ablative procedures.

Morini Stefano, Sopracordevole Francesco, Clemente Nicolò, Del Fabro Anna, De Piero Giovanni, Delli Carpini Giovanni, Buttignol Monica, Nicodemo Martina, Ciavattini Andrea

Vulvodynia

Gardella Barbara

P77 Treatment of vulvodynia with fractional microablative CO₂ laser: our experience.

<u>Buonfantino Cira</u>, Pagano Tiziana, Vallone Roberta, De Rosa Pasquale, Gallo Alessandra, Mastantuoni Enrica, De Placido Giuseppe

P78 Multitude of phenotypes in vulvodynia: a case.

Zanellini Francesca, Boschi Anna Chiara, Orlandini Anna, Musacchi Valentina, Carletti Giulia Vittoria, Gardella Barbara

Molecular markers

P79 Cervical intraepithelial neoplasia and cervical cancer: a genome wide association study (GWAS) of the Uk biobank cohort.

<u>Lever Sarah</u>, Kalliala Ilkka, Wielscher Matthias, Chadeau-Hyam Marc, Jarvelin Marjo-Ritta, Kyrgiou Maria

P80 The use of rapid evaporative ionisation mass spectrometry (REIMS) as a real-time bedside test in cervical cancer screening.

<u>Paraskevaidi Maria</u>, Cameron Simon, Whelan Eilbhe, Tzafetas Menelaos, Mitra Anita, Lever Sarah, Takats Zoltan, Kyrgiou Maria



POSTER SESSIONS 23

- P81 How to detect an asymptomatic atypical carcinoid of the uterine cervix? (a case report).

 Perisic Mitrovic Milena, Perisic Jeremic Natasa, Cimbaljevic Marijana, Tosic Tatijana, Perisic Zivko
- P82 Human leukocyte antigen class II genes association with cervical precancerous lesions in Latvian population.

<u>Plisko Olga</u>, Zodzika Jana, Rezeberga Dace, Jermakova Irina, Liepniece-Karele Inta, Kunicina Diana, Sivina Dace, Kasjko Diana, Eglite Jelena

Improving education and training in colposcopy

P83 Primary cervical melanoma: a case report.

<u>Ricci Caterina</u>, Zannoni Gian Franco, Bertoldo Valentina, Caporale Nicola, Ciccarone Francesca, Arciuolo Damiano, De Vincenzo Rosa Pasqualina

Health economics in cervical screening

P84 Influence of the first results of the network of screening centers on the efficiency of providing medical care to the women's population in the Cherkasy region.

Paliychuk Olha, Paramonov Victor

P85 Ukrainian national consensus for the management of women with abnormal cytological results after primary cervical screening.

Tatarrchuk Tatiana, Volodko Nataliya

P86 Assessing the immediate impact of the introduction of free cervical screening on uptake in Jersey, channel islands.

Wright Jade, Moore George



24

MEETINGS & GENERAL ASSEMBLY

Room 3

Thursday 26th September

9.00 am - 12.30 am

EFC Executive Meeting

Thursday 26th September

12.30 am - 01.30 pm

Meeting EFC / ESGO

Friday 27th September

05.00 pm - 06.30 pm

AGM





Friday 27th September 2019

Room 2

12:45 am - 01:30 pm How methylation testing can support clinical management

for women positive for high-risk HPV

Chair: Chris Meijer

Sponsored by:



Room 3

12:45 am - 01:30 pm From a clinical need to a new multi-ingredient vaginal gel to prevent and

treat low grade cervical lesions: the paloma rct's results

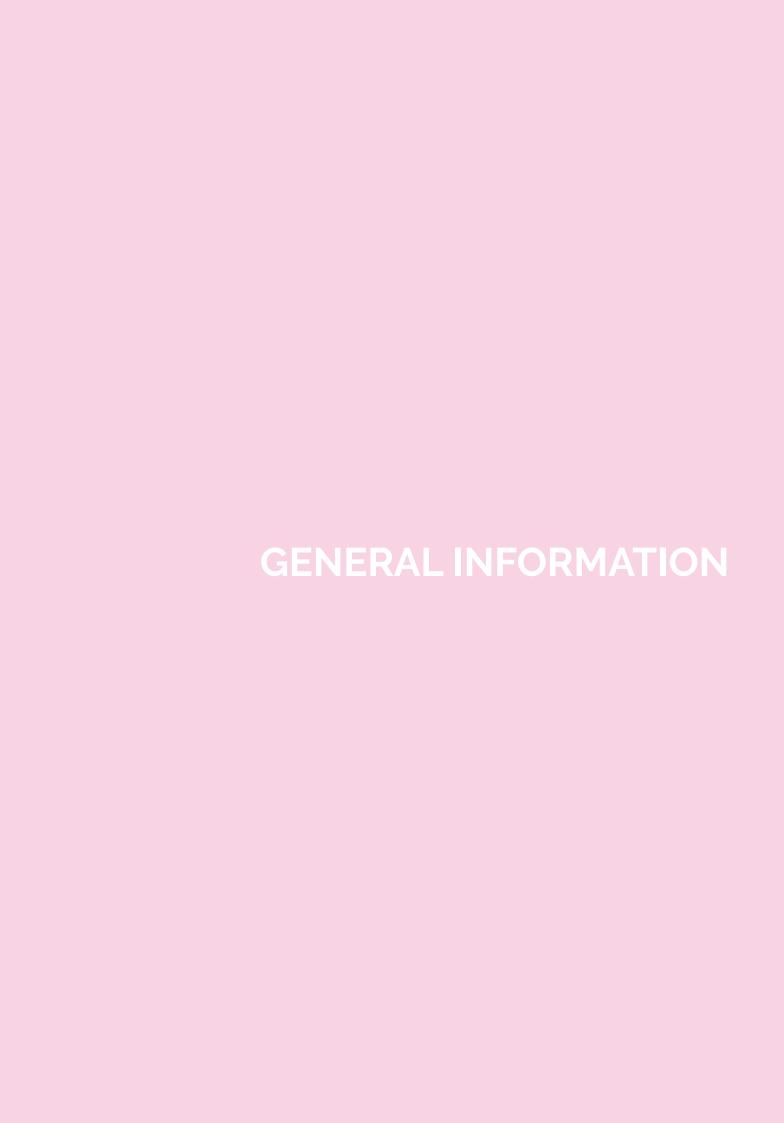
Chair: Maggiorino Barbero, Damian Dexeus

Sponsored by:









NAME BADGES

For security purposes delegates, accompanying persons and exhibitors must wear their name badge at all times in order to access to the Congress Venue, the Scientific Sessions and social activities.

EXHIBITOR BADGES

Exhibitor badges allow access to the Exhibition Hall. Exhibitor badges do not allow access to Scientific Sessions. Exhibitors can access their own company sponsored sessions.

EVALUATIONS

An evaluation survey will be sent to each delegate via email at the conclusion of the 8th European Congress of Colposcopy.

CME

The **8th European Congress of EFC**, Rome, Italy, 25/09/2019-28/09/2019 has been accredited by the European Accreditation Council for Continuing Medical Education (EACCME®) with 17 European CME credits (ECMEC®s). Each medical specialist should claim only those hours of credit that he/she actually spent in the educational activity.

Each participant can only receive the number of credits he/she is entitled to according to his/her actual participation at the event once he/she has completed the feedback form available by email.

The EACCME® awards ECMEC®s on the basis of 1 ECMEC® for one hour of CME with a maximum of 8 ECMEC®s per day.

Each participant will have to make his/her badge scanned at the entrance/exit of the meeting rooms to register his/her attendance.

Doctors must only claim ECMEC®s for those LEES, or part of LEES that they have attended, and should ensure that do so in accordance with their home country's criteria.

In order to require the recognition of ECM credits, Italian healthcare professionals can submit to their professional order the useful documentation (ID, ECMEC® certificate, programme of the event and dedicated request form). The professional order will evaluate the event and the possible recognition of the credits.

The UEMS-EACCME® has mutual recognition agreements with the American Medical Association (AMA) for live events and e-learning materials and with the Royal College of Physicians and Surgeons of Canada for live events only.

The CME certificate will be provided electronically after the Congress.

FACULTY CONFLICT OF INTEREST DISCLOSURES:

According to the UEMS-EACCME® WCD2019 requires that all individuals who make any presentation at the Congress declare their conflicts of interest in relation to their presentation(s). If there are no relevant conflicts this must be also be specifically declared. The list of conflict of interest declarations is available for review on the Congress website https://thyroidworldcongress.com/. All presenters must provide a declaration of COI at the time of presentation.

More detailed information on individual disclosures by any specific author, listed by specific type of conflict and commercial relation(s), are available for review by direct request to the Organising Secretariat.

CELL PHONES & E-DEVICES

As a courtesy to your fellow delegates and speakers, please remember to turn "OFF" cell phones while in the education sessions.

REGISTRATION DESK HOURS

- Wednesday 9:00 am 7:00 pm
- Thursday 7:30 am 7:30 pm
- Friday 8:00 am 5:30 pm
- Saturday 8:00 am 1:30 am



EXHIBIT HALL HOURS

- Wednesday 2:00 pm 6:30 pm
- Thursday 8:00 am 7:30 pm
- Friday 8:00 am 5:00 pm
- Saturday 8:00 am 1:00 pm

COAT CHECK

Cloakroom opening hours are the same as for the registration desk. It will be available only as a limitated luggage deposit.

- Wednesday 9:00 am 7:00 pm
- Thursday 7:30 am 7:30 pm
- Friday 8:00 am 5:30 pm
- Saturday 8:00 am 1:30 am

INSURANCE

The Congress fee does not include individual insurance coverage. All participants are advised to arrange their own travel and health insurance, which must be purchased in their country of origin. The organisers will also not be responsible for loss or damage to a person or personal belongings.

SMOKING POLICY

It is strictly forbidden to smoke inside the Congress Venue at any time. The restriction applies to all types of electronic cigarettes.

CERTIFICATE OF ATTENDANCE

Congress attendance certificates can be downloaded online, by accessing your User Area, 10 days after the end of the event. An email will be sent to inform all participants of the correct procedure.

OPENING RECEPTION

Please note that a Welcome Cocktail will be held after the Opening Cerimony on 26th September.

TAXIS

Taxis licensed by Rome City Council are white and have a sign bearing the word "taxi" on their roofs. The symbol of Rome City Council is clearly visible on the front doors and the license inside the back left. To call for a taxi within Rome, try 06 3570, 06 4994, 06 6645, 06 551, or 06 8822.

Fixed fares are available:

- From Fiumicino airport to within the Aurelian Walls and vice versa: €48.00
- From Ciampino airport to within the Aurelian Walls and vice versa: €30.00

EMERGENCY NUMBERS IN ITALY

Single Emergency Number: 112

Police: 113

Ambulance: 118Fire Service: 115

USEFUL FACTS

Time: GMT/UTC+ 1 hour (+ 2 hours in summer)

Telephone area code: +39 (06)

Smoking: In 2005, a nationwide smoking ban went into effect in bars and restaurants.

Water: Tap water is safe everywhere. In addition, Rome's ubiquitous public fountains provide water that is not only clean and drinkable, but also free.

Unsafe sources will be marked "acqua non-potabile". For more information please visit the official website of the city's tourist portal turismoroma: http://www.turismoroma.it/en?lang=en



ORGANIZING SECRETARIAT



CORE PCO Triumph Benelux s.p.r.l.

Rue de la Presse, 4 - 1000 Brussels, Belgium Phone: +32 (0) 2 2272792 Fax: +32 (0) 2 2184131 E-mail: efcsecretariat@thetriumph.com Web Site: www.triumphgroupinternational.com

ORGANIZING SECRETARIAT Triumph Italy s.r.l.

HQ | Via Lucilio, 60 - 00136 Rome, Italy
Phone: +39 06 35530414 Fax: +39 06 35340213
E-mail:efc2019@thetriumph.com
Web Site: www.triumphgroupinternational.com





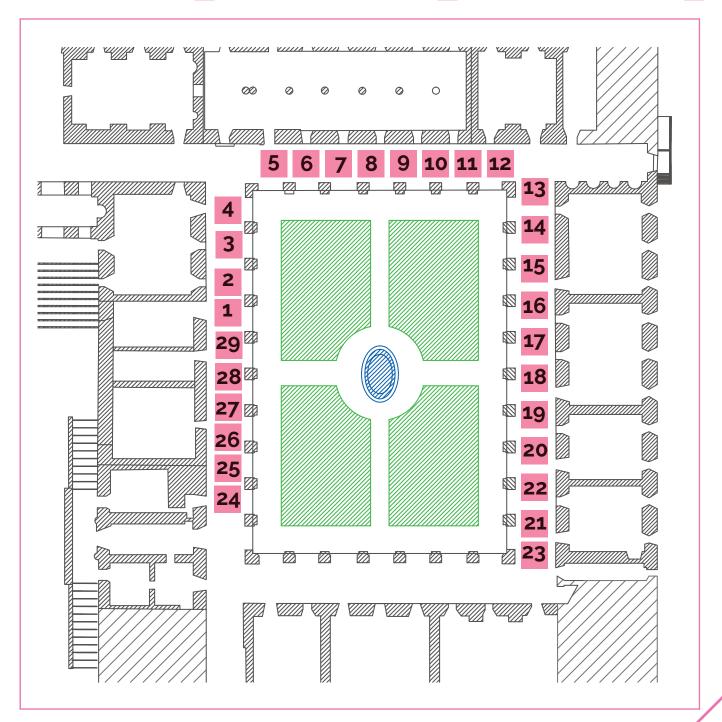
Angelicum Congress Map





Angelicum Exhibition Area

Azione contro la fame	1	S&R	11	Alpretec	21
Centrel	2	Laborest	12	Depofarma	22
Farma Derma	3	Dysis	13	Wisepress	23
Zilico	4	Alfasigma	14/15	CIC - Ginecorama	24
Procare Health + Shionogi	5/6	Amref	16	Minerva Ginecologica	25
Gy Biotech	7	Ulisse Biomed	17	Bridea	26
Atmos	8	Greenpharma	18	Sakura	27
Digi Medica	9	EFC	19	Eutylia	28
Leisegang	10	Biogyn	20	Farmitalia	29





CONGRESS MAP 35

SILVER SPONSOR





Sponsor and Exhibitor













C Edizioni Internazionali













































